The OHNEP Interprofessional Oral Health Faculty Tool Kit

Family Nurse Practitioner Program

CURRICULUM INTEGRATION OF INTERPROFESSIONAL ORAL HEALTH CORE COMPETENCIES:

- Health Assessment of Families
- Health Promotion of Families
- Primary Care of Families
- Resources





INTRODUCTION



The Oral Health Nursing Education and Practice Program (OHNEP) program has developed an Interprofessional Oral Health Faculty Tool Kit to provide you with user-friendly curriculum templates and teaching-learning resources to use when integrating oral health and its links to overall health in your Family Nurse Practitioner (FNP) Program.

Oral health and its links to overall health has been identified as an important population health issue in <u>Oral Health in America: Advances and Challenges</u> (2021). <u>Healthy People 2030</u> (2020). The <u>HRSA Interprofessional Oral Health Core Competencies</u> (2014), <u>NONPF Nurse Practitioner Role Core Competencies</u> (2022), <u>The Essentials: Core Competencies for Professional Nursing Education</u> (AACN, 2021) and the <u>IPEC Core Competencies for Interprofessional Collaborative Practice</u> (2016) provide a framework for the innovative oral health curriculum templates and exciting resources that illustrate how oral health and its links to overall health provide strategies that expose students to interprofessional experiences by integrating oral health "bytes" into courses across the FNP curriculum.

Exciting teaching-learning strategies that take students from **Exposure** to **Immersion** to **Competence** can begin in or out of the classroom, link to simulated or live clinical experiences and involve interprofessional community-based service learning, advocacy and policy initiatives as venues you can easily use to integrate oral health into your existing FNP curriculum. The curriculum templates illustrate how oral health can be integrated into health promotion, health assessment and clinical management courses.

The new edition of the <u>Smiles for Life</u> (2020) interprofessional oral health curriculum provides a robust web-based resource for you to use along with the oral health curriculum template for each course. A good place to begin oral health integration is by transitioning the **HEENT** component of the history and physical exam to the **HEENOT** approach. In that way, you and your students will **NOT** forget about including oral health in patients encounters.

Research evidence continues to reveal an integral relationship between oral and overall health. Chronic diseases managed by Family Nurse Practitioners, such as Diabetes, Depression, HPV, Cancer and Asthma, are but a few of the health problems that have oral manifestations that can be treated by FNPs or referred to dental colleagues. It is important for FNPs on the frontlines of primary care to have the oral health competencies necessary to recognize both normal and abnormal oral conditions and provide gender-affirming care to patients with education, prevention, diagnosis, treatment and referral as needed.

We encourage you and your students to explore the resources in the templates as you "weave" oral health and its links to overall health into your Family Nurse Practitioner Program. If you need additional technical assistance, please feel free to contact us at **OHNEP@nyu.edu**.



FNP Curriculum Integration of Interprofessional Oral Health Competencies in Health Assessment of Families

SKILL/BEHAVIOR

during simulation lab

HEALTH ASSESS-MENT ACROSS THE LIFESPAN

> HRSA Oral Health Competencies: Oral Health Risk Assessment, Oral Health Evaluation, Oral Health Preventive Intervention, Communication and Education

Ε

Ņ T

LEV

Ě

ASSESSEEDT

AACN Essentials

Person-centered care, Population health, Inter-professional partnerships, Knowledge for nursing practice, Scholarship for nursing discipline

NONPF

Competencies:
Knowledge of
Practice, Personcentered care,
Population health,
Interprofessional
collaboration and
practice, Technology
and information
literacy

CONSTRUCTS

1) EXPOSURE: INTRODUCTION

KNOWLEDGE: ORAL CARE OF INFANT, CHILD AND ADOLESCENT

Goal: Understand oral care of infant, child and adolescent

Read:

- Putting the Mouth Back in the Head: HEENT to HEENOT (Haber et al, 2015)
- Improved oral health knowledge in a primary care pediatric nurse practitioner program (Pike et al., 2022)
- Complete Smiles for Life (SFL) Modules #1,
- 2, 6, including Clinical Cases, and submit Certificates of Completion
- Review the oral health recommendation in the <u>Recommendations for Preventive Pediatric</u> <u>Health Care (Appendix 1)</u>

KNOWLEDGE: ORAL CARE OF ADULT

Goal: Understand oral care of adults

- Complete <u>Smiles for Life (SFL)</u> Modules #3, 5, 7, including Clinical Cases, and submit Certificates of Completion
- Read and discuss <u>ADA Adult Caries Risk</u> <u>Assessment Tool</u> for patients over age 6 (Appendix 4)
- Review Oral Abnormalities in the SFL Photo Gallery on the mobile app

KNOWLEDGE: ORAL CARE OF OLDER ADULT

Goal: Understand oral care of older adults

• Complete Smiles for Life (SFL) Module #8, including Clinical Cases, and submit Certificate of Completion

Read and discuss CAMBRA resources:

- •Tooth Disease and Treatment (Appendix 5)
- Caries Risk Assessment Form (Appendix 6)
- Review Oral Abnormalities in the SFL Photo Gallery on the mobile app

2) IMMERSION: DEVELOPMENT

Goal: Demonstrate integration of HEENOT in oral health history, risk assessment and physical exam in infant, child and adolescent

- Review the Mia Jones Unfolding Case (NLN)
- Compare two pediatric risk assessment tools

 AAP Oral Health Risk Assessment Tool

 (Appendix 2) and ADA Caries Risk Assessment

(Appendix 2) and ADA Caries Risk Assessment Form 0-6 (Appendix 3)

- Review Oral Abnormalities in the SFL Photo Gallery on the mobile app
- Develop oral health risk reduction tips for parents/caretakers of newborn, infant, child or adolescent

SKILL/BEHAVIOR

Goal: Demonstrate integration of HEENOT in oral health history, risk assessment and physical exam in adult during simulation lab

- Demonstrate integration of HEENOT competency in oral health history, risk assessment and physical exam in adults in simulation lab
- Develop oral health risk reduction tips for older adults

SKILL/BEHAVIOR

Goal: Demonstrate integration of HEENOT in oral health history, risk assessment and physical exam in older adult during simulation lab

- Demonstrate integration of HEENOT competency in oral health history, risk assessment and physical exam in older adults in simulation lab
- Develop oral health risk reduction tips for older adults

3) COMPETENCE: ENTRY-TO-PRACTICE

SKILL/BEHAVIOR

Goal: Identify oral pathologies in infant, child and adolescent in clinical experience

- Watch Knee-to-Knee video on SFL website
- Demonstrate integration of HEENOT competency in oral health history, risk assessment and physical exam in newborns, infants, children and adolescents during pediatric clinic or simulation lab
- Collaborate with DDS/DH and medical students to engage parents/caretakers in discussing oral health risk reduction strategies for newborn, infant, child or adolescent

SKILL/BEHAVIOR

S

MMAT-VE

ASSESSMENT

Goal: Identify oral pathologies in adult in clinical experience

- Watch Oral Health for the Primary Care
 Provider video on SFL website
- Collaborate with DDS/DH, medical, and pharmacy students to demonstrate integration of HEENOT competency in oral health history, risk assessment and physical exam of adults in simulation lab or adult primary care settings

SKILL/BEHAVIOR

Goal: Identify oral pathologies in older adult in clinical experience

 Collaborate with DDS/DH, medical, and pharmacy students to demonstrate integration of HEENOT competency in oral health history, risk assessment and physical exam of older adults in simulation lab or adult primary care settings

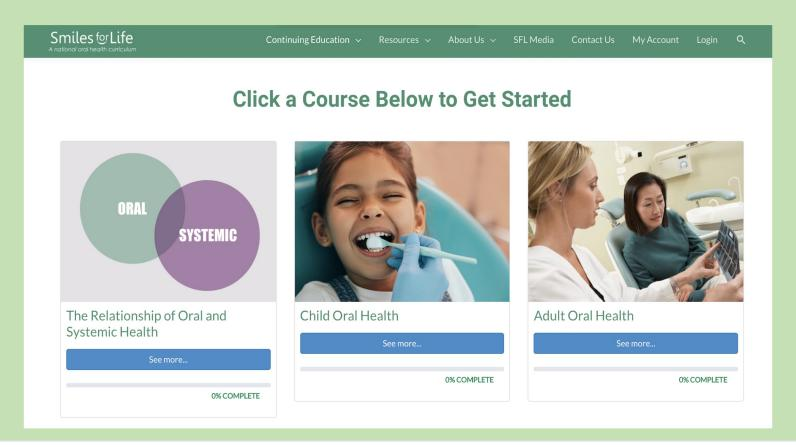
© Oral Health Nursing Education and Practice (OHNEP)



Smiles for Life: A National Oral Health Curriculum

https://smilesforlifeoralhealth.org

<u>Click here</u> to download materials for implementing modules in a classroom setting.





Smiles for Life: A National Oral Health Curriculum

Recognizing Oral Abnormalities

Download the Smiles for Life mobile app to access the Photo Gallery.

FNP Students should find and review the following oral abnormalities:

- Linea Alba
- Geographic tongue
- Fissured tongue
- Apthous ulcers
- Oral papilloma from HPV
- Candidiasis
- Herpes
- Denture Stomatitis

- Angular chelitis
- Dental caries
- GERD
- Gingival Recession
- Gingivitis
- Periodontitis
- Abscess
- Hairy Leukoplakia





Recommendations for Preventive Pediatric Health Care



Recommendations for Preventive Pediatric Health Care

Bright Futures/American Academy of Pediatrics



Each child and family is unique; therefore, these Recommendations for Preventive Pediatric Health Care are designed for the care of children who are receiving competent parenting, have no manifestations of any important health problems, and are growing and developing in a satisfactory fashion. Developmental, psychosocial, and chronic disease issues for children and adolescents may require frequent counseling and treatment visits separate from preventive care visits. Additional visits also may become necessary if circumstances suggest variations from normal. These recommendations represent a consensus by the American Academy of Pediatrics (AAP) and Bright Futures. The AAP continues to emphasize the great importance of continuity of care in comprehensive health supervision and the need to avoid fragmentation of care.

Refer to the specific guidance by age as listed in the Bright Futures Guidelines (Hagan JF, Shaw JS, Duncan PM, eds. Bright Futures: Guidelines for Health Supervision of Infants, Children, and Adolescents. 4th ed. Elk Grove Village, IL: American Academy of Pediatrics; 2017). The recommendations in this statement do not indicate an exclusive course of treatment or standard of medical care. Variations, taking into account individual circumstances, may be appropriate. Copyright © 2019 by the American Academy of Pediatrics, updated March 2019.

No part of this statement may be reproduced in any form or by any means without prior written permission from the American Academy of Pediatrics except for one copy for personal use.

				NFANCY			-	_				CHILDHOO		-		_		IDDLEC									LESCENC					
AGE ¹ HISTORY	Prenatal	Newborn ¹	3-5 d1	By 1 mo	2 mo	4 mo	6 mo	9 mo	12 mo	15 mo	18 mo	24 mo	30 mo	3 у	4 y	5 y	6 y	7 y	8 y	9 y	10 y	11 y	12 y	13 y	14 y	15 y	16 y	17 y	18 y	19 y	20 y	21 y
Initial/Interval	•	•	•	•	•	•	•	•	•	•	•	•	•	•	•	•	•			•	•	•	•	•	•	•	•		•		•	•
MEASUREMENTS														П																		
Length/Height and Weight		•	•	•	•	•	•	•	•	•	•	•	•	•	•	•	•	•	•	•	•	•	•	•	•	•	•	•	•	•	•	•
Head Circumference		•	•	•	•	•	•	•	•	•	•	•																				
Weight for Length		•	•	•	•	•	•	•	•	•	•																					
Body Mass Index ^a												•	•	•	•	•	•	•	•	•	•	•	•	•	•	•	•	•	•	•	•	•
Blood Pressure		*	*	*	*	*	*	*	*	*	*	*	*	•	•	•	•	•	•	•	•	•	•	•	•	•	•	•	•	•	•	•
SENSORY SCREENING																																
Vision ²		*	*	*	*	*	*	*	*	*	*	*	*	•	•	•	•	*	•	*	•	*	•	*	*	•	*	*	*	*	*	*
Hearing		⊕ 1	•9-		-	*	*	*	*	*	*	*	*	*	•	•	•	*	•	*	•	-		1 0	^	+	-•-	-	-		-•-	-
DEVELOPMENTAL/BEHAVIORAL HEALTH																																
Developmental Screening ¹¹								•			•		•																			
Autism Spectrum Disorder Screening ¹²											•	•																				
Developmental Surveillance		•	•	•	•	•	•		•	•		•		•	•	•	•	•	•	•	•	•	•	•	•	•	•	•	•	•	•	•
Psychosocial/Behavioral Assessment ¹⁸		•	•	•	•	•	•	•	•	•	•	•	•	•	•	•	•	•	•	•	•	•	•	•	•	•	•	•	•	•	•	•
Tobacco, Alcohol, or Drug Use Assessment ¹⁶																						*	*	*	*	*	*	*	*	*	*	*
Depression Screening ¹⁸																							•	•	•	•	•	•	•	•	•	•
Maternal Depression Screening™				•	•	•	•																									
PHYSICAL EXAMINATION ¹⁷		•	•	•	•	•	•	•	•	•	•	•	•	•	•	•	•	•	•	•	•	•	•	•	•	•	•	•	•	•	•	•
PROCEDURES18																																
Newborn Blood		● ¹⁹	●30 =		-																											
Newborn Bilirubin ²¹		•																														
Critical Congenital Heart Defect**		•																														
Immunization ²¹		•	•	•	•	•	•	•	•	•	•	•	•	•	•	•	•	•	•	•	•	•	•	•	•	•	•	•	•	•	•	•
Anemia ²⁶			\Box			*			•	*	*	*	*	*	*	*	*	*	*	*	*	*	*	*	*	*	*	*	*	*	*	*
Lead ²⁶			\Box				*	*	● or ★36		*	● or ★36		*	*	*	*				\square								_	_		_
Tuberculosis ²⁷				*			*		*			*		*	*	*	*	*	*	*	*	*	*	*	*	*	*	*	*	*	*	*
Dyslipidemia ³⁸												*			*		*		*	+	•-	_	*	*	*	*	*	-	=		- • -	_
Sexually Transmitted Infections ²⁰																						*	*	*	*	*	*	*	*	*	*	*
HIV®																						*	*	*	*	-			—	*	*	*
Cervical Dysplasia ¹¹											-																	_				•
ORAL HEALTH							© 33	•11	*		*	*	*	*	*	*	*											-	_	_		
Fluoride Varnish™							4	_			<u> </u>					→												_	_			
Fluoride Supplementation™							*	*	*		*	*	*	*	*	*	*	*	*	*	*	*	*	*	*	*	*	_	_			
ANTICIPATORY GUIDANCE	•	•	•	•	•	•	•	•	•	•	•	•	•	•	•	•	•	•	•	•	•	•	•	•	•	•	•	•	•	•	•	•
ORAL HEALTH	32											33	●33	*				*		*	-	*		*	*	,		*				1
ORAL HEALIT														-				_		-	١ ١	_		-	-	,		-				

Fluoride Supplementation35





American Academy of Pediatrics Oral Health Risk Assessment Tool

assessment during health supervision of the professional Initiative on Oral Health metructions for Use. This tool is intended for documenting caparegiver's oral health. All other factors the child is at an absolute high risk for over. In the absence of factors over the child is at an absolute high risk for over. In the absence of factors over the child is at an absolute high risk for over. In the absence of factors over the child is at an absolute high risk for over the child is at an absol	aries risk of the child, however, two risk fact and findings should be documented bas araires if any risk factors or clinical findings, the clinician may deterres to other risk factors or clinical findings actors/clinical findings in determining low	tors are based on the mother or primary ed on the child. marked with a sign, are documented mine the child is at high risk of caries. Answering yes to protective factors versus high risk. Date:
RISK FACTORS	PROTECTIVE FACTORS	CLINICAL FINDINGS
Mother or primary caregiver had active decay in the past 12 months Yes No Mother or primary caregiver does not have a dentist Yes No Continual bottle/sippy cup use with fluid other than water Yes No Frequent snacking Yes No Special health care needs Yes No Medicaid eligible Yes No	Existing dental home Yes No Drinks fluoridated water or takes fluoride supplements Yes No Fluoride varnish in the last 6 months Yes No Has teeth brushed twice daily Yes No	Mite spots or visible decalcifications in the past 12 months □ Yes □ No Obvious decay □ Yes □ No Restorations (fillings) present □ Yes □ No Visible plaque accumulation □ Yes □ No Gingivitis (swoller/bleeding gums) □ Yes □ No Teeth present □ Yes □ No Healthy teeth □ Yes □ No
Ocales Biole	ASSESSMENT/PLAN	
□ Low □ High □ Regular Completed: □ Denta □ Anticipatory Guidance □ Brush	agement Goals: ar dental visits	☐ Healthy snacks☐ Less/No junk food or candy opy cup☐ No soda☐ Xylitol

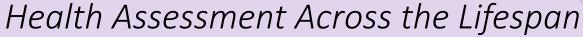




American Dental Association Caries Risk Assessment Form (Age 0-6)

	ADA	American Dent America's leading advoca	
Caries Risk Assessment Form (Age O- atient Name:	6)		
irth Date:		Date:	
ge:		Initials:	
	Low Risk	Moderate Risk	High Risk
Contributing Conditions	Check o	r Circle the conditions t	hat apply
Fluoride Exposure (through drinking water, supplements, professional applications, toothpaste)	□Yes	□No	
II. Sugary Foods or Drinks (including juice, carbonated or non-carbonated soft drinks, energy drinks, medicinal syrups)	Primarily at mealtimes	Frequent or prolonged between meal exposures/day	Bottle or sippy cup with anything other than water at bed time
II. Eligible for Government Programs (WIC, Head Start, Medicaid or SCHIP)	□No		□Yes
Caries Experience of Mother, Caregiver and/or other Siblings	No carious lesions in last 24 months	Carious lesions in last 7-23 months	Carious lesions in last 6 months
 Dental Home: established patient of record in a dental office 	□Yes	□No	
General Health Conditions	Check o	r Circle the conditions t	hat apply
Special Health Care Needs (developmental, physical, medi- cal or mental disabilities that prevent or limit performance of adequate oral health care by themselves or caregivers)	□No		□Yes
Clinical Conditions	Check o	r Circle the conditions t	hat apply
Visual or Radiographically Evident Restorations/ Cavitated Carious Lesions	No new carious lesions or restorations in last 24 months		Carious lesions or restorations in last 24 months
II. Non-cavitated (incipient) Carious Lesions	No new lesions in last 24 months		New lesions in last 24 months
II. Teeth Missing Due to Caries	□No		□Yes
V. Visible Plaque	□No	□Yes	
/. Dental/Orthodontic Appliances Present (fixed or removable)	□No	□Yes	
/I. Salivary Flow	Visually adequate		Visually inadequate
overall assessment of dental caries risk:	Low	Moderate	☐ High
istructions for Caregiver:		erican Dental Association, 20	







American Dental Association Caries Risk Assessment Form (Age >6)

Cai	ries Risk Assessment Form (Age >6)		American Denta America's leading advoca	
	nt Name:			
lieth	Date:		Date:	
	Dute.			
ge:			Initials:	
		Low Risk	Moderate Risk	High Risk
	Contributing Conditions	Check o	Circle the conditions th	at apply
L	Fluoride Exposure (through drinking water, supplements, professional applications, toothpaste)	□Yes	□No	
I.	Sugary Foods or Drinks (including juice, carbonated or non-carbonated soft drinks, energy drinks, medicinal syrups)	Primarily at mealtimes		Frequent or prolonged between meal exposures/day
II.	Caries Experience of Mother, Caregiver and/or other Siblings (for patients ages 6-14)	No carious lesions in last 24 months	Carious lesions in last 7-23 months	Carious lesions in last 6 months
IV.	Dental Home: established patient of record, receiving regular dental care in a dental office	□Yes	□No	
	General Health Conditions	Check or	r Circle the conditions th	at apply
L	Special Health Care Needs (developmental, physical, medi- cal or mental disabilities that prevent or limit performance of adequate oral health care by themselves or caregivers)	□No	Yes (over age 14)	Yes (ages 6-14)
II.	Chemo/Radiation Therapy	□No		☐Yes
IL.	Eating Disorders	□No	☐Yes	
V.	Medications that Reduce Salivary Flow	□No	□Yes	
V.	Drug/Alcohol Abuse	□No	☐Yes	
	Clinical Conditions	Check or	r Circle the conditions th	at apply
L	Cavitated or Non-Cavitated (incipient) Carlous Lesions or Restorations (visually or radiographically evident)	No new carious lesions or restorations in last 36 months	1 or 2 new carious lesions or restorations in last 36 months	3 or more carious lesions or restorations in last 36 months
I.	Teeth Missing Due to Caries in past 36 months	□No		□Yes
II.	Visible Plaque	□No	☐Yes	
V.	Unusual Tooth Morphology that compromises oral hygiene	□No	□Yes	
V.	Interproximal Restorations - 1 or more	□No	☐Yes	
Л.	Exposed Root Surfaces Present	□No	Yes	
ЛL.	Restorations with Overhangs and/or Open Margins; Open Contacts with Food Impaction	□No	□Yes	
/III.	Dental/Orthodontic Appliances (fixed or removable)	□No	□Yes	
Х.	Severe Dry Mouth (Xerostomia)	□No		□Yes
Ove	rall assessment of dental caries risk:	Low	■ Moderate	☐ High
atie	nt Instructions:			
		© Ame	rican Dental Association, 200	09, 2011. All rights reserve

Health Assessment Across the Lifespan



CAMBRA Tooth Disease and Treatment

Tooth Disease and Treatment



Tooth decay is a serious disease!

- . Starts on the surface of the teeth and continues to get worse
- . Can cause permanent damage in as little as 6 months1
- · Can cause sensitivity
- . Ultimately may mean drilling, fillings and crowns

What causes tooth decay?

- . Not flossing and brushing every day at home
- . "Dry mouth" from medicines that reduce saliva flow
- · Foods with too much sugar
- · Fillings that you already have can wear away
- · Braces, retainers and bridges you already have can attract bacteria that causes decay
- . Putting infants to bed with drinks containing sugar
- . Moms can pass on the bacteria that causes decay to their kids · Using any form of tobacco

Stage One Disease: Pre-Cavities

- . Your tooth loses minerals on the outer surface
- . This is usually invisible to the naked eve
- · Areas where teeth touch are really vulnerable

Stage Two Disease: White Spots

- . These are the first visible signs
- They appear near your gum line or near your braces
- . Think of them as "hot spots"

Stage Three Disease: Cavities

- · Part of the healthy tooth is destroyed
- . Has to be cleared of decay and filled
- . If decay gets too deep, the tooth and root have to be removed and you'll need a crown, bridge or implant

- . Start on the tooth surface near the gums
- · Faster growing than regular cavities
- . More common in adults
- . Can make teeth sensitive and painful when eating or drinking cold or hot beverages

Secondary Cavities

- . Over time, older fillings can crack or chip
- · Plaque and bacteria get under them and cause new decay
- · Need to be refilled or replaced with a crown, bridge or implant

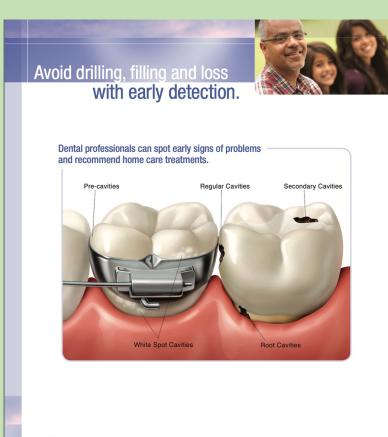
Fight tooth decay with proper care.

- · Avoid drilling, filling and tooth loss with early detection
- · Learn to remove plaque by brushing properly without damaging enamel
- · Your dental professional may recommend using:
- A power toothbrush
- A special toothpaste
- A special oral rinse
- . Floss every day to remove plague between your teeth
- . Don't miss appointments with your dental professional

You may also need stronger medicines or more frequent visits to the dental office.

- High-strength fluoride varnishes, gels or rinses applied during your dental offi ce visit can help, even for adults
- · Prescription fluoride toothpaste or rinse may need to be used hetween visits
- · Prescription sensitivity toothpaste can be helpful for people with root cavities
- . More office visits may be needed to remove plaque and tartar build-up that you are missing at home





3M ESPE

2510 Conway Avenue St. Paul, MN 55144-1000 USA 1-800-634-2249

3M Canada

Post Office Box 5757 London, Ontario N6A 4T1 1-888-363-3685

Please recycle. Printed in U.S.A. XX-XXXX-XXXX-X

3M and ESPE are trademarks of 3M or 3M Deutschland GmbH. Used under license in Canada. @ 3M 2012. All rights reserved

¹ Diagnosis and Management of Dental Caries Throughout Life ence Statement, March 26-28, 2001.





CAMBRA Caries Risk Assessment Form

Patient Name:		Date:	
Factors increasing risk for	future cavities may include,	but are not limited to:	
High Risk Factors	Moderate Risk Factors		
□ 3 or more carious lesions/restorations in last 36 months	☐ Active caries in previous 12 months	☐ Drug/alcohol abuse	
Teeth missing due to caries in last	☐ Poor oral hygiene	\square Numerous multi-surface restorations	
36 months	☐ High titers of cariogenic bacteria	☐ Eating disorders	
 Cariogenic diet (frequent high sugar and acidic food/drinks) 	☐ Active orthodontic treatment (fixed or removable)	☐ Presence of exposed root surfaces	
☐ Xerostomia (medication, radiation,	☐ Poor family dental health	$\hfill\square$ Restoration overhangs and open margins	
disease induced) Chemo/radiation therapy	☐ Genetic abnormality of teeth	☐ Prolonged nursing (bottle or breast)	
☐ Physical or mental disability which	☐ Suboptimal fluoride exposure	$\hfill\Box$ Developmental or acquired enamel defects	
prevents proper oral health care	☐ Irregular professional dental care	□ Other	
Diagnosis			
Low Risk = no factors checked			
Moderate Risk = only moderate	risk factors checked		
☐ ● High Risk = at least one conditio	0. 9000 10 40 70 90 80		
Proposed treatment for imp	proved prognosis:		
The American Dontal Accordation recommend	a the use of in office fluoride varnish Ain	to (ARE) and over 2. 6 months and home :	
	s the use of in-office fluoride varnish or a 4 minut use for patients who are at an elevated risk for car		
ЗМ			
3M ESPE Dental 2510 Conway Avenue	¹ This form is adapted from the American Der Caries Risk Assessment Form (Age > 6)	ntal Association Publications —	



FNP Curriculum Integration of Interprofessional Oral Health Competencies in Health Promotion of Families

HEALTH PROMOTION ACROSS THE LIFESPAN

HRSA Oral Health Competencies: Oral Health Risk Assessment, Oral Health Evaluation, Oral Health Preventive Intervention, Communication and Education

E N T

Ŕ

ASSESSEEDT

AACN Essentia

Person-centered care, Population health, Interprofessional partnerships, Knowledge for nursing practice, Scholarship for nursing discipline

NONPF

Competencies:
Knowledge of
Practice, Personcentered care,
Population health,
Interprofessional
collaboration and
practice, Technology
and information
literacy

CONSTRUCTS

1) EXPOSURE: INTRODUCTION

KNOWLEDGE: HEALTH PROMOTION IN CHILDREN

Goal: Understand importance of maintaining good oral health in children Review:

- Cavity Free Kids (CFK): <u>Teething</u> (Appendix 1)
- Healthy Habits for Happy Smiles: <u>Helping Your</u> Baby with Teething Pain (Appendix 2)
- CFK: Lift the Lip (Appendix 3)
- Healthy Habits for Happy Smiles: <u>Getting</u> <u>Fluoride for your Child</u> (Appendix 4)
- CFK How to Brush & How to Floss (Appendix 5)
- Cavity Free Kids <u>Tooth Healthy Foods</u> information and handouts

KNOWLEDGE: HEALTH PROMOTION IN ADULTS

Goal: Understand importance of maintaining good oral health in adults

- Complete <u>Smiles for Life (SFL)</u> Modules #3,
 5, 7, including Clinical Cases, and submit
 Certificates of Completion
 Read:
- Oral Health in America: Working-Age Adults (NIDCR, 2021)
- American Cancer Society Fact Sheets

KNOWLEDGE: HEALTH PROMOTION IN OLDER ADULTS

Goal: Understand importance of maintaining good oral health in older adults

- Complete <u>Smiles for Life (SFL)</u> Module #8, including Clinical Cases, and submit
 Certificate of Completion
- Read: Oral Health in America: Older Adults (NIDCR, 2021)
- Review the materials provided in the <u>ACE.S</u>
 <u>Teaching Strategies</u> that focus on oral health
 (NLN)

2) IMMERSION: DEVELOPMENT

SKILL/BEHAVIOR

Goal: Integrate oral health into care of children

- Review <u>Let's Talk Teeth</u> & <u>Let's Set Goals</u> (Appendix 6)
- Perform appropriate oral health history and physical exam for child, including frequency of carb/sugar intake
- Write advice column in parenting journal detailing specific oral health issues commonly encountered by parents/caregivers

SKILL/BEHAVIOR

Goal: Integrate oral health into care of adults

Read:

- Five Major Steps to Intervention (The "5 A's") (AHRQ)
- Interventions for Tobacco Smoking Cessation in Adults, Including Pregnant Persons (USPSTF, 2021)
- Develop and engage smoking adults in evidence-based smoking cessation program
- Develop and implement evidence-based oral cancer screening program for smoking adults with dental students

SKILL/BEHAVIOR

Goal: Integrate oral health into care of older adults

- Engage older adults in an evidence-based nutrition and oral health education program at senior center
- Develop list of dental providers who accept Medicaid or sliding scale in your community to whom you can refer patients
- Explore teledentistry or dental house call resources for older adults

3) COMPETENCE: ENTRY-TO-PRACTICE

SKILL/BEHAVIOR

Goal: 1) Demonstrate HEENOT competency in oral health history of young children in clinical experience; 2) Advocate for policies that promote good oral health within your community

- Participate in interprofessional oral health clinical experience with medical and dental students in head start, community health center, pre-school health fairs or school-based clinic
- Develop talking points for engaging parents in anticipatory guidance about pediatric oral health and nutrition

SKILL/BEHAVIOR

Goal: Advocate for smoking cessation in adults

Read:

SUMMATIVE

ASSESSERT

- Integrating Oral Health into Health
 Professions School Curricula (Gill et al., 2022)
- Oral Health and Diabetes (Darling-Fisher et al. 2017)
- Using health literacy principles, plan an evidence-based oral health education program with dental colleagues for adults with type 2 diabetes

SKILL/BEHAVIOR

Goal: Promote good oral health habits in older adults


- Read: <u>Older Adults: Unique Challenges at</u> the Interface Between Nutrition and Oral <u>Health</u> (GSA, 2020)
- Plan evidence-based nutrition and oral health education program for older adults with dental and nutrition students



Health Promotion of Families



Cavity Free Kids: <u>Teething</u>



Health Promotion of Families



Healthy Habits for Happy Smiles: Helping Your Baby with Teething Pain

Healthy Habits for Happy Smiles



Helping Your Baby with Teething Pain

t is exciting to see your baby's first tooth! Baby (primary) teeth begin to come in when your child is about 6 to 10 months old. For some babies, teething hurts. As teeth come in, babies might be cranky or drool more. They might have sore or swollen gums. And they may chew on things.





School readiness begins with health!

Tips for helping your baby with teething

- o Check your child's teeth and mouth.
- Rub your baby's gums with a clean finger.
 The rubbing may make your baby's gums feel better.
- Find teething toys that have solid pieces.
 Loose pieces can break off and make your baby choke.
- It is best not to use teething toys that have liquid in them. Your baby could chew a hole into them.
- Don't put any teething toys or necklaces around your baby's neck. And don't pin or clip them to your baby's clothes. The toy could get tangled around your baby's neck and make her choke.

- Give your baby something cool to chew on. Clean, refrigerated spoons, pacifiers, teething rings, and wet washcloths are good choices. Don't put teething rings in the freezer. That makes them too cold for your baby's mouth.
- With your baby seated in a high chair, offer a chunk of frozen banana or plain bagel to chew on. Give your baby the whole piece of food. Don't cut it into small pieces. Keep an eye on your baby when she eats in case she chokes.
- Don't use teething gels or liquids on your baby's gums. They are not safe.



This handout was prepared by the National Center on Early Childhood Health and Wellness under cooperative agreement #9CHC0013 for the U.S. Department of Health and Human Services, Administration for Children and Families, Office of Head Start.

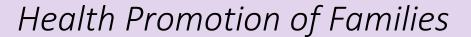
National Center on Early Childhood Health and Weliness. 2016. Healthy Habits for Happy Smiles: Helping Your Baby with Teething Pain. Elik Grove Village, IL: National Center on Early Childhood Health and Weliness.

Photo credits: Glenn / Rickr / CCBY-NC-SA (front page, top); jadam / Foter / CCBY-NC-SA (front page, bottom); Jason Unbound / Foter / CCBY-NC (back page)











Cavity Free Kids: Lift the Lip



Health Promotion of Families



Healthy Habits for Happy Smiles: Getting Fluoride for Your Child

Healthy Habits for Happy Smiles



Getting Fluoride for Your Child

luoride is found in nature in soil, plants, and water. Fluoride is safe. Drinking tap (faucet) water with fluoride, brushing with fluoride toothpaste, and having a health professional apply fluoride varnish to the teeth are important ways to make teeth strong and prevent tooth decay.



School readiness begins with health!



Fluoride in Water

- Since most water doesn't have enough natural fluoride to prevent tooth decay, many communities add fluoride to their water supply (tap water) used for drinking and cooking.
- Give your child tap water with fluoride. If you are not sure if your water has enough fluoride, ask your child's dental clinic for help in finding out.
- Some bottled waters contain fluoride, and some do not. Check with the bottled water's manufacturer to ask about the fluoride content of a particular brand.
- If your tap water does not have enough fluoride, ask your dental or medical clinic if your child needs fluoride drops or tablets.

Fluoride Toothpaste

- Brush your child's teeth after breakfast and before bed once the first tooth begins to show.
- Use a child-sized toothbrush with soft bristles and fluoride toothpaste.
- See Healthy Habits for Happy Smiles: Brushing Your Child's Teeth for more information.

Fluoride Varnish

- Fluoride varnish is painted on a child's teeth to prevent or reduce cavities.
- It is not permanent but keeps fluoride on the teeth for several hours.
- Fluoride varnish has a pleasant taste and is well tolerated by children.



This handout was prepared by the National Center on Sarly Childhood Health and Illelliness under cooperative agreement #9CHC0012 for the U.S. Department of Health and Human Services, Administration for Children and Families, Office of Head Start.

National Center on Early Childhood Health and Wellness. 2016. Healthy Habits for Happy Smiles: Getting Fluoride for Your Child Ells Grove Village, IL: National Center on Early Childhood Health and Wellness.

Photo requiring credit: makeless naise / Foter / CC BY (back page)







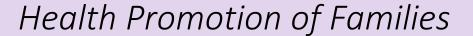
Health Promotion of Families



Cavity Free Kids: <u>How to Brush</u> & <u>How to Floss</u>



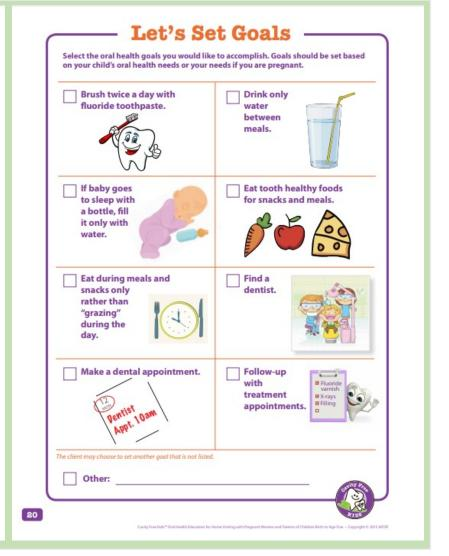






Cavity Free Kids: <u>Let's Talk Teeth</u> & <u>Let's Set Goals</u>

arent's Name:	Child's Name:	Child's	Age: _		-
Answer the following question not apply based on the age and dev	ns about your child: (note: some relopmental stage of your child.)	questions may	Yes	No	NA
If your child has teeth, do you b If YES: Times per day	orush them? . Times of day Days per w	reek			
	besides water between meals and How ofte				
 Does your child go to bed with If YES: What type of drink? 	a bottle filled with anything besid	es water?			
 Does your child eat between m If YES: What does he/she eat? When? (times of day) 					
5. Does your child have a dentist					
Have you had your child's teeth If YES: When? By wh	n checked by a dentist or medical p	rovider?			
7. Does your child have cavities o					
8. Do you have concerns about h	is/her teeth or mouth?				
f you are pregnant, answer the	following questions:				
Do you brush your teeth? If YES: Times per day	Times of day Days per w	mek			
2. Do you drink anything but wat					
3. Do you eat between meals? If YES: What?					
When? (times of day)	How often?				odey
4. Do you have a dentist?					
5. Have you seen the dentist duri	ng your pregnancy?				
Do you have cavities or pain in	your mouth?				
7. Do you have concerns about your fixes: What?	our teeth or mouth?				



Health Promotion of Families



Healthy Habits for Happy Smiles: Visiting the Dental Clinic with Your Child

Flealthy Flabits for Flappy Smiles



Visiting the Dental Clinic with Your Child

hildren need to visit the dental clinic to keep their teeth and mouth healthy. If children have regular dental visits, the dentist and dental hygienist can take care of their teeth and find oral health problems early. Having regular dental visits also teaches children to value good oral health.





School readiness begins with health!



At the Dental Clinic, the Dental Team Will:

- 9 Check your child's teeth and mouth.
- 9 Talk to you about the best way to take care of your child's teeth. For example, brushing your child's teeth with fluoride toothpaste after breakfast and before bed.
- Share other ways to help prevent tooth decay (cavities). For example, putting fluoride varnish on children's teeth.

Tips for Visiting the Dental Clinic

- 9 If your child asks what will happen at the dental clinic, give a simple answer. For example, say:
- 9 "They may count how many teeth you
- 9 "They may clean your teeth to make them shiny and bright!"

- If you don't like going to the dental clinic, don't tell your child. That might make your child worry about going, too.
- 9 Set up a pretend dental chair. Pretend to be the dentist or dental hygienist. Look in your child's mouth and count her teeth: then talk to her about brushing her teeth.
- Read books or watch videos with your child about visiting the dental clinic. Don't use books or videos that have words like hurt, pain, shot, drill, afraid, or any other words that might scare your child.
- Let your child bring his favorite toy or blanket to the clinic.
- If you find out that your child will receive a small toy or new toothbrush at the end of the visit, remind your child of this
- 9 Plan a fun activity for after the clinic visit.



This handout was prepared by the National Center on Early Childhood Health and Wellness under cooperative agreement #90HC0013 for the U.S. Department of Health and Human Services, Administration for Children and Families, Office of Head Start

National Center on Early Childhood Health and Wellness. 2016. Healthy Hobits for Hoppy Smiles: Visiting the Dental Clinic with Your Child. Elk Grove Village, IL:

Photo credits: National Museum of Dentistry / Foter / CC BY-NC-ND (front page, top); um.dentistry / Foter / CC BY-NC-SA (front page, bottom); Kristen Jennings / Flickr / CC BY-NC-ND (back page)





E N T

R

discipline

PRIMARY

ACROSS

LIFESPAN

HRSA Oral Health

Competencies:

Assessment, Oral Health Evaluation,

Oral Health Risk

Oral Health

Preventive

Education

AACN

care, Population

health, Inter-

partnerships,

Knowledge for

Scholarship for

CARE

THE

Technology and information literacy

CONSTRUCTS

FNP Curriculum Integration of Interprofessional Oral Health Competencies in Primary Care of Families

1) EXPOSURE: INTRODUCTION KNOWLEDGE: ADOLESCENT WITH STI

Goal: Recognize oral manifestations of STIs in adolescents

Read:

- HPV-Related Papillary Lesions of the Oral Mucosa: A Review (Betz, 2019)
- Cancer (Head and Neck) (ADA)
- Improving HPV Vaccine Confidence: An Interprofessional Challenge (Cipollina, 2022)
- Making the case for interprofessional education and practice collaboration to address rising rates of HPV-associated oropharyngeal cancers (Haber et al., 2022)

KNOWLEDGE: ADULT WITH CHRONIC

Goal: Recognize oral manifestations of chronic disease in adults

Review:

- Smiles for Life (SFL) Modules #1, 3, 7, 8
- Oral Abnormalities in the SFL Photo Gallery on the mobile app Read:
- Clinical manifestations of gastrointestinal diseases in the oral cavity (Al-Zahrani et al., 2021)
- Cardiovascular prevention starts from your mouth (Masi et al., 2019)

KNOWLEDGE: PRIMARY CARE IN OLDER ADULT

Goal: Recognize oral health needs of older adults Read:

- The association between accessing dental services and nonventilator hospital-acquired pneumonia among 2019 Medicaid beneficiaries (Baker et al., 2022)
- · Integrating oral care into patient management to prevent hospital acquired pneumonia: a team approach (Munro & Baker, 2019)
- Oral Health in America: Older Adults (NIDCR, 2021)
- Review Preventing NVHAP with Oral Care (NLN)

2) IMMERSION: DEVELOPMENT

SKILL/BEHAVIOR

Goal: Provide comprehensive health maintenance services to adolescents with STIs

• Read Human Papillomavirus Vaccine Efficacy and Effectiveness against Cancer

(Kamolratanakul & Pitisuttithum, 2021)

- Describe barriers to accepting the need for the HPV vaccine among parents, preadolescents and adolescents
- · Using health literacy principles, develop a brochure describing benefits of HPV vaccination for adolescents

SKILL/BEHAVIOR

Goal: Provide comprehensive health maintenance services to adults with chronic diseases

 Develop management plan for patient with either GERD or CVD and include HEENOT in history, risk assessment and physical exam

SKILL/BEHAVIOR

Goal: Provide comprehensive health maintenance services to older adults

- Read Developing an Interprofessional Oral Health Education System That Meets the Needs of Older Adults (Atchison et al., 2019)
- Collaborate on discussion board on case study of older adult with diabetes (Appendix 3)
- Develop oral health management plan for older adult with diabetes and periodontal disease and include HEENOT in history, risk assessment, exam and plan

3) COMPETENCE: ENTRY-TO-PRACTICE

COLLABORATIVE CASE STUDY: ADOLESCENT

Goal: Collaborate interprofessionally on an adolescent case with an STI and oral health needs

- Collaborate with DDS/DH and medical students on developing a management plan for adolescent with STIs and oral health problems (Appendix 1)
- Collaborate with DDS/DH and medical students on caring for adolescents with STIs in clinical experience

COLLABORATIVE CASE PRESENTATION: **ADULT**

Goal: Collaborate interprofessionally on adult chronic disease case with oral health needs

- Collaborate with DDS/DH students on developing a management plan for adult with CVD and oral health problems (Appendix 2)
- Collaborate with DDS/DH students to use motivational interviewing to engage patient in identifying oral health CVD risk-reduction lifestyle changes

Goal: Collaborate interprofessionally on geriatric case with cognitive decline and oral health needs

Read:

SUMMATIVE

ANNENNENT

- Medications (Appendix 4)
- Dose-dependent association between xerostomia and number of medications among older adults

• Collaborate with DDS/DH students to develop a management plan for an older adult on multiple medications with xerostomia

COLLABORATIVE CASE STUDY: OLDER ADULT

- Dry Mouth Effects of Top 50 Prescription

(Storbeck et al., 2021)

© Oral Health Nursing Education and Practice (OHNEP)

INTERPROFESSIONAL PARTNERSHIP & COLLABORATIVE PRACTICE FOR **OPTIMIZATION OF PATIENT HEALTH OUTCOMES**

Family Primary Care



STI Case Study

Chief Complaint

16 year old female Lisa presents to clinic complaining of hoarseness of voice, sores in mouth

Current Health Status

Lisa has no other health problems.

Immunization: Childhood immunizations UTD, has not had any immunizations since age 6.

Medications: None

Sexual History: Two partners over past year, intermittent condom use.

Family History: Only child, lives with both parents. **Physical Exam:** Alert, oriented, 16 yo old female.

HEENOT – Eyes, Ears, nose and dentition normal. Scattered papillomas on tongue and

pharynx.

Abdomen - soft, nontender

MS - nI

Gyn – No visible lesions – cervical studies pending

Neuro - nl

What else would you like to know?

What is your differential?

What tests will you order?

What is your diagnosis?

What treatment will you prescribe?

Where do you refer patient?

What is your follow-up?

Family Primary Care



Cardiovascular Disease Case Study (Pt. 1)

HX: The patient, age 50, presents to his primary care provider complaining of a 6-month history of headaches, fatigue, blurry vision, pain when chewing, and sore bleeding gums associated with brushing. The patient also noticed that his front bottom teeth wiggle more than usual, causing anxiety about losing his teeth. The patient reports not having seen a primary care provider in 3 years and a dentist in 5 years because the family dentist retired and he does not have health insurance.

PMH: Patient reports being diagnosed with "high blood pressure" about 7 years ago, but denies any other past medical history

PSH: Tonsillectomy at age 5 for chronic URIs

ROS: Denies fevers, mouth sores, ear pain or throat discomfort. Denies chest pain or shortness of breath. Patient acknowledges being overweight and states that "it is part of getting older"

FH: Father and paternal grandfather were diagnosed with HTN in their 50s. Patient's father has HTN and dyslipidemia and receives hemodialysis 3 times a week. Patient's mother has HTN and Alzheimer's disease. Both parents reside in a nursing home. Patient has two siblings who live in distant states. Pt. has 2 young adult children, age 23 and 21, who are healthy and do not live at home. Patient is divorced for 2 years; his ex-spouse lives locally and works as a Teacher Aide in an elementary school.

Social history: Lost health insurance when he lost his job as an auto mechanic three years ago during COVID. Pt. has not been able to find employment with health benefits. He has just about exhausted his savings. He has not been to a primary care provider since losing job and health insurance and has not taken medication for his hypertension since losing his health insurance. Pt. denies smoking, alcohol consumption, or illicit drug use.

Family Primary Care



Cardiovascular Disease Case Study (Pt. 2)

Oral-Systemic Risk Assessment

- Identify the oral-systemic assessment findings (Hx and PEHEENOT)
- What does the history and physical tell us about this patient?
- What additional data do you need to collect (eg. labs, diet and exercise, etc)?
- Identify oral-systemic risk factors

Differential Diagnosis(es)

- Identify the tentative diagnoses for the oral health problems
- Identify the tentative diagnoses for the systemic health problems
- Discuss the important oral-systemic connections

Develop a management plan for the oral-systemic conditions affecting this patient, including:

- Preventive interventions that include screening and behavior change counseling that are fundamental to patient-centered care
- Anticipatory guidance
- Oral health maintenance
- Social determinants of health
- Collaboration and referral

Questions to Guide Your Interprofessional Collaboration

Roles and Responsibilities: What is the scope of the role and responsibilities of each of the providers on your team today? Collaboration: How can the Nurse Practitioner, Dentist, Physician, Pharmacist, and Social Worker collaborate to promote this patient's health?

Team Building & Communication:

- What do you think are the most effective strategies to help a Nurse Practitioner, Physician, Dentist, Pharmacist, and Social Worker function as a community-based primary care team?
- What are the most effective ways for the IP team to communicate?

Referrals and Follow-up:

- How do the social determinants of health influence which referrals need to be made for this patient?
- What providers does this patient need to see? When? Howoften?
- What are the follow up actions for each team memberto maximize coordinated care for this patient?

Family Primary Care



Diabetes Case Study (Pt. 1)

HX: The 70 y.o. patient presents to his primary care provider complaining of a 6-month history of fatigue, increased thirst, frequent urination, blurry vision, pain when chewing, and sore bleeding gums associated with brushing. The patient also noticed that his/her front bottom teeth wiggle more than usual, causing anxiety about losing his teeth. The patient reports not having seen a primary care provider in 3 years and a dentist in 5 years because the family dentist retired and he does not have health insurance.

PMH: Patient denies any past medical history

PSH: Appendectomy at age 12

ROS: Denies fevers, mouth sores, ear pain or throat discomfort. Denies chest pain or shortness of

breath.

FH: Father and paternal grandfather were diagnosed with T2D in their 50s. Patient's father has HTN and dyslipidemia and receives hemodialysis 3 times a week. Patient's mother has HTN and Alzheimer's disease. Both parents reside in a nursing home. Patient is an only child. Pt. has 2 adult children who are healthy and do not live at home. Patient is widowed, his/her spouse died of cancer 2 years ago.

Social history: Lost insurance when he/she changed job three years ago. Pt. was employed as a part-time office manager when he/she lost his/her job due to COVID shutdown. Pt. has not been to a primary care provider since losing job and health insurance. Pt. has not enrolled in Medicare even though he/she is eligible. Pt. denies smoking, alcohol consumption, or illicit drug use and is an active member of his/her church congregation.

Family Primary Care



Diabetes Case Study (Pt. 2)

Oral-Systemic Risk Assessment

- Identify the oral-systemic assessment findings (Hx and PEHEENOT)
- What does the history and physical tell us about this patient?
- What additional data do you need to collect (eg. labs, diet and exercise, etc)?
- Identify oral-systemic risk factors

Differential Diagnosis(es)

- Identify the tentative diagnoses for the oral health problems
- Identify the tentative diagnoses for the systemic health problems
- Discuss the important oral-systemic connections

Develop a management plan for the oral-systemic conditions affecting this patient, including:

- Preventive interventions that include screening and behavior change counseling that are fundamental to patient-centered care
- Anticipatory guidance
- Oral health maintenance
- Social determinants of health
- Collaboration and referral

Questions to Guide Your Interprofessional Collaboration

Roles and Responsibilities: What is the scope of the role and responsibilities of each of the providers on your team today? Collaboration: How can the Nurse Practitioner, Dentist, Physician, Pharmacist, and Social Worker collaborate to promote this patient's health?

Team Building & Communication:

- What do you think are the most effective strategies to help a Nurse Practitioner, Physician, Dentist, Pharmacist, and Social Worker function as a community-based primary care team?
- What are the most effective ways for the IP team to communicate?

Referrals and Follow-up:

- How do the social determinants of health influence which referrals need to be made for this patient?
- What providers does this patient need to see? When? Howoften?
- What are the follow up actions for each team memberto maximize coordinated care for this patient?



Family Primary Care



Dry Mouth Effects of Top 50 Prescription Medications



Dry Mouth Effects of Top 50 Prescription Medications

Drug (Brand Name)	Generic Name	May Cause Dry Mouth
Abilify	aripiprazole	No
Advair Diskus	fluticasone and salmeterol	No
Afluria	influenza virus vaccine	No
Benicar	hydrochlorothiazide and olmesartan	Yes
Benicar HCT	hydrochlorothiazide and olmesartan	Yes
Bystolic	nebivolol	No
Celebrex	celecoxib	Yes
Cialis	tadalafil	Yes
Crestor	rosuvastatin	No
Cymbalta	duloxetine	Yes
Dexilant	dexlansoprazole	No
Diovan	hydrochlorothiazide and valsartan	Yes
Flovent HFA	fluticasone inhalation	Yes
Focalin XR	dexmethylphenidate	No
Humalog	insulin lispro	No
Janumet	metformin/sitagliptin	No
Januvia	sitagliptin	No
Lantus	insulin glargine	No
Lantus Solostar	insulin glargine	No
Levemir	insulin detemir	No
Lo Loestrin Fe	ethinyl estradiol/norethindrone	No
Lumigan	bimatoprost ophthalmic	No
Lunesta	eszopiclone	Yes
Lyrica	pregabalin	Yes
Namenda	memantine	No

Drug (Brand Name)	Generic Name	May Cause Dry Mouth
Nasonex	mometasone nasal	No
Nexium	esomeprazole	Yes
Novolog	insulin aspart	No
Novolog Flexpen	insulin aspart	No
Nuvaring	ethinyl estradiol/etonogestrel	No
Ortho-Tri-Cy Lo 28	ethinyl estradiol/norgestimate	No
Oxycontin	oxycodone	Yes
Premarin	conjugated estrogens topical	No
Pristiq	desvenlafaxine	No
Proventil HFA	albuterol inhalation	Yes
Spiriva Handihaler	Tiotropium Bromide	Yes
Suboxone	buprenorphine/naloxone	No
Symbicort	budesonide and formoterol	Yes
Synthroid	levothyroxine	No
Tamiflu	oseltamivir	No
Toprol-XL	metoprolol	Yes
Travatan Z	travoprost ophthalmic	No
Ventolin HFA	albuterol inhalation	Yes
Vesicare	solifenacin succinate	Yes
Viagra	sildenafil	Yes
Voltaren	diclofenac	Yes
Vytorin	ezetimibe/simvastatin	No
Vyvanse	lisdexamfetamine	Yes
Xarelto	rivaroxaban	No
Zetia	ezetimibe	No

Top 100 Drug List http://www.medscape.com/viewarticle/825053#vp_3
 Dry Mouth List

3M Oral Care 2510 Conway Avenue St. Paul, MN 55144-1000 USA Phone 1-800-634-2249 Web 3M.com/dental 3M Canada Post Office Box 5757 London, Ontario N6A 4T1 Canada Phone 1-888-363-3685 3M is a trademark of 3M. Used under license in Canada. Printed in USA. © 3M 2017. All rights reserved. All other trademarks are not trademarks of 3M. 70-2013-0824-7

ury mouth List
http://wsdha.com/clientuploads/pdfs/Public%20Info/Seniors/DryMouthMedications.pd
 http://www.drugs.com

REFERENCES



- Agency for Healthcare Research and Quality. Five major steps to intervention (The "5 A's"). Retrieved from https://www.ahrq.gov/prevention/guidelines/tobacco/5steps.html.
- Al-Zahrani, M. S., Alhassani, A. A., & Zawawi, K. H. (2021). Clinical manifestations of gastrointestinal diseases in the oral cavity. *The Saudi Dental Journal, 33*(8), 835–841. doi: 10.1016/j.sdentj.2021.09.017.
- American Academy of Pediatrics. (2011). Oral health risk assessment tool. Retrieved from https://www.aetnabetterhealth.com/florida/assets/pdf/provider/oralhealth_Risk AssessmentTool.pdf.
- American Academy of Pediatrics. (2019). Recommendations for preventive pediatric health care. Retrieved from https://www.aap.org/en-us/Documents/periodicity_schedule.pdf.
- American Association of Colleges of Nursing. (2021). The Essentials: Core Competencies for Professional Nursing Education. Retrieved from https://www.aacnnursing.org/Essentials.
- American Cancer Society. How to quit using tobacco. Retrieved from https://www.cancer.org/healthy/stay-away-from-tobacco/guide-quitting-smoking.html.
- American Dental Association. (2011). ADA Caries Risk Assessment Form. Retrieved from https://www.ada.org/-/media/project/ada-organization/ada/ada-org/files/resources/public-programs/give-kids-a-smile/gkas caries risk assessment forms.pdf.
- American Dental Association. (2022). Cancer (Head and Neck). Retrieved from https://www.ada.org/resources/research/science-and-research-institute/oral-health-topics/cancer-head-and-neck.
- Arcora Foundation. Cavity Free Kids. Retrieved from http://cavityfreekids.org.
- Atchison, K. A., Glicken, A. D., & Haber, J. (2019). Developing an interprofessional oral health education system that meets the needs of older adults. *Journal of the California Dental Association*, 47(4), 247-253. Retrieved from https://www.cda.org/Portals/0/journal/journal_042019.pdf.
- Betz, S.J. (2019). HPV-related papillary lesions of the oral mucosa: a review. *Head and Neck Pathol*, 13, 80-90. doi: 10.1007/s12105-019-01003-7
- Baker, D., Giuliano, K.K., Thakkar-Samtani, M., Scannapieco, F.A., Glick, M., ... & Frantsve-Hawley, J. (2022). The association between accessing dental services and nonventilator hospital-acquired pneumonia among 2019 Medicaid beneficiaries. *Infection Control and Hospital Epidemiology*, 1-3. doi: 10.1017/ice.2022.163.

OHNEP.org

SmilesforLifeOralHealth.org

National Oral Health Curriculum

MCHOralHealth.org

National Maternal & Child Oral Health

Resource Center

IPECollaborative.org

Interprofessional Educational

Collaborative

N

R

Ε

0

U

APTRweb.org/?PHLM 15

Oral Health Across Lifespan Module

HealthyPeople.gov

10-year national health goals for

Americans

AAP.org

American Academy of Pediatrics

AAPD.org

American Academy of Pediatric

Dentistry

ECLKC.OHS.ACF.HHS.gov

Head Start Healthy Habits for Happy

Smiles

CavityFreeKids.org

Cavity Free Kids Resources

Layout: IPE.UToronto.ca

University of Toronto's Centre for Interprofessional Education

REFERENCES



- Caries Management by Risk Assessment (CAMBRA). 3m. Retrieved from https://www.3m.com.jm/3M/en_JM/dentaljm/procedure/preventive/caries-management/.
- Cipollina, J. (2022). Improving HPV vaccine confidence: an interprofessional challenge. All 4 Oral Health. Retrieved from https://all4oralhealth.wordpress.com/2022/04/12/improving-hpv-vaccine-confidence-an-interprofessional-challenge/.
- Clark, M. B., Douglass, A. B., Maier, R., Deutchman, M., Douglass J. M., Gonsalves W., ... & Quinonez, R. (2020). Smiles for life: A national oral health curriculum. 4th Edition. Society of Teachers of Family Medicine. Retrieved from smilesforlifeoralhealth.com.
- Darling-Fisher, C., Borgnakke, W., & Haber, J. (2017). Oral health and diabetes. *American Nurse Today, 12*(8), 22–25. Retrieved from https://www.americannursetoday.com/ana-journal-august-2017/.
- Gerontological Society of America. (2020). Older Adults: Unique Challenges at the Interface Between Nutrition and Oral Health. Retrieved from https://www.geron.org/images/gsa/documents/whatshotnutritionoralhealth.pdf.
- Gill, S.A, Quinonez, R.B., Deutchman, M., Conklin, C.E., Rizzolo, D., Rabago, D., ... & Silk, H. (2022). Integrating oral health into health professions school curricula. *Medical Education Online*, 27(1). doi: 10.1080/10872981.2022.2090308.
- Haber, J. Hartnett, E. Allen, K., Hallas, D., Dorsen C., Lange-Kessler, J., Lloyd M., Thomas, E., Wholihan D. (2015). Putting the mouth back in the head: HEENT to HEENOT. *American Journal of Public Health, 105*(3), e1–e5. doi:10.2105/AJPH.2014.302495.
- Haber, J., Hartnett, E., Feldman, L. M., & Cipollina, J. E. (2022). Making the case for interprofessional education and practice collaboration to address rising rates of HPV-associated oropharyngeal cancers. *Journal of Dental Education*, 86(1), 47–50. doi: 10.1002/idd.12752.
- Head Start ECLKC. Healthy Habits for Happy Smiles. US Department of Health and Human Services, Administration for Children and Families. Retrieved from https://eclkc.ohs.acf.hhs.gov/browse/series/healthy-habits-happy-smiles.
- Interprofessional Education Collaborative. Core competencies for interprofessional collaborative practice: 2016 update. Washington, DC; 2016. Retrieved from https://nebula.wsimg.com/2f68a39520b03336b41038c370497473?AccessKeyId=DC06780E69ED19E2B3A5 & disposition=0&alloworigin=1.
- Kamolratanakul, S., & Pitisuttithum, P. (2021). Human papillomavirus vaccine efficacy and effectiveness against cancer. *Vaccines*, *9*(12), 1413. doi: 10.3390/vaccines9121413
- Masi, S., D'Aiuto, F., & Deanfield, J., Cardiovascular prevention starts from your mouth. *European Heart Journal, 40*(14), 1146-1148. doi: 10.1093/eurheartj/ehz060.
- Munro, S. & Baker, D. (2019). Integrating oral health care into patient management to prevent hospital-acquired pneumonia: a team approach. *Journal of the Michigan Dental Association*, July 2019, 48-57. Retrieved from https://www.michigandental.org/Portals/pro/Journals/July%202019/html5/index.html?page=1&noflash.
- National Institute of Dental and Craniofacial Research. (2021). Oral Health in America: Advances and Challenges. Retrieved from: https://www.nidcr.nih.gov/research/oralhealthinamerica.

REFERENCES



- National League for Nursing. Advancing Care Excellence Pediatrics: Mia Jones. Retrieved from https://www.nln.org/education/teaching-resources/professional-development-programsteaching-resourcesace-all/acep/ace-p-unfolding-cases/mia-jones-5556c65c-7836-6c70-9642-ff00005f0421.
- National Organization of Nurse Practitioner Faculties. (2022). NONPF Nurse Practitioner Role Core Competencies. Retrieved from https://cdn.ymaws.com/www.nonpf.org/resource/resmgr/competencies/20220825_nonpf_np_role_core_.pdf.
- Pike, N.A., Kinsler, J.J., Peterson, J.K., Verzemnieks, I., Lauridsen, L., Love-Bibbero, L., & Ramos-Gomez, F. (2022). Improved oral health knowledge in a primary care pediatric nurse practitioner program. *Journal of American Association of Nurse Practitioners, 34*(5), 755-762. doi: 10.1097/JXX.00000000000000696.
- Storbeck, T., Qian, F., Marek, C., Caplan, D., & Marchini, L. (2022). Dose-dependent association between xerostomia and number of medications among older adults. *Special Care in Dentistry*, *42*, 225–231. doi: 10.1111/scd.12662.
- United States Department of Health and Human Services. Healthy People 2030. Retrieved from https://health.gov/healthypeople.
- United States Department of Health and Human Services, Health Resources and Services Administration. (2014). Integration of oral health and primary care practice. Retrieved from https://www.hrsa.gov/sites/default/files/hrsa/oralhealth/integrationoforalhealth.pdf.
- US Preventive Services Task Force. (2021). Interventions for tobacco smoking cessation in adults, including pregnant persons: US Preventive Services Task Force Recommendation Statement. *Journal of the American Medical Association*, 325(3), 265-279. doi:10.1001/jama.2020.25019.